

DOI: 10.5281/zenodo.400780

### DECODING GÖBEKLI TEPE WITH ARCHAEOASTRONOMY: WHAT DOES THE FOX SAY?

### Martin B. Sweatman\* and Dimitrios Tsikritsis

School of Engineering, University of Edinburgh, King's Buildings, Edinburgh, Scotland, UK. EH9 3JL

Received: 07/11/2016 Accepted: 16/03/2017

\*Corresponding author: Martin B. Sweatman (martin.sweatman@ed.ac.uk)

### **ABSTRACT**

We have interpreted much of the symbolism of Göbekli Tepe in terms of astronomical events. By matching low-relief carvings on some of the pillars at Göbekli Tepe to star asterisms we find compelling evidence that the famous 'Vulture Stone' is a date stamp for 10950 BC ± 250 yrs, which corresponds closely to the proposed Younger Dryas event, estimated at 10890 BC. We also find evidence that a key function of Göbekli Tepe was to observe meteor showers and record cometary encounters. Indeed, the people of Göbekli Tepe appear to have had a special interest in the Taurid meteor stream, the same meteor stream that is proposed as responsible for the Younger-Dryas event. Is Göbekli Tepe the 'smoking gun' for the Younger-Dryas cometary encounter, and hence for coherent catastrophism?

**KEYWORDS:** symbolism, Younger Dryas, comet, Taurid meteor, asterism, coherent catastrophism.

### 1. INTRODUCTION

We provide an interpretation of much of the symbolism of Göbekli Tepe (GT). Our arguments are based entirely on the correlation between symbols found at GT and corresponding astronomical facts, as well as the scientific literature. We find the symbolism at GT provides strong support for the Younger-Dryas (YD) event as a cometary encounter, and hence for coherent catastrophism.

We begin with a brief review of the astronomical, geological and archaeological back-story to the YD event, and coherent catastrophism, as these essential concepts might be unfamiliar to the reader. This is essentially a summary of the catastrophist viewpoint, which is not generally accepted. We then provide our analysis of much of the symbolism at GT in terms of astronomical observations. We follow that with a discussion of the connections between this interpretation, the Younger-Dryas impact hypothesis, and coherent catastrophism. Throughout we attempt to frame the discussion in probabilistic terms, so that the conclusions are presented appropriately.

## 2. ASTRONOMY, GEOLOGY AND ARCHAEOLOGY

### 2.1. Astronomy

Clube and Napier championed coherent catastrophism from the early 1980s (Clube & Napier, 1982; Clube & Napier, 1990). The essential core of this theory is as follows. Large comets can occasionally be de-stabilised and enter the inner solar system, where they fragment due to outgassing and tidal forces generated by the Sun about which they can orbit in relatively short periods. The distribution of fragment sizes is extremely wide, from micrometre to kilometre-sized objects, and always evolving. These fragments, over many thousands of years, will gradually disperse to generate a very wide orbital 'ring' around the sun that is highly non-uniform. If we are particularly unlucky, the Earth's orbit will intersect a new ring, resulting in new meteor showers as observed from Earth. Most fragments are so small that they can usually be ignored. Larger fragments can result in visible bolides. Very occasionally, a large mass of fragments can collide with Earth resulting in catastrophic consequences. A key aspect of this theory is that this process of fragmentation and dispersal can take many tens of thousands of years before the rate of collision of the Earth with devastating fragments subsides back to background levels, i.e. before the devastating fragments are used up or significantly dispersed. In other words, for short periods on cosmic timescales, we can expect the Earth to experience much higher collision rates with devastating cometary fragments than is expected relative to the very long time average for all types of encounter of that particular magnitude. This is the principle of coherent catastrophism.

Along with this basic principle, observations (Napier & Clube, 1997) indicate that we are, in fact, in a period of coherent catastrophism right now. The culprit is likely to be the progenitor of comet Encke, which is estimated to have originally been around 100 km in diameter and to have entered the inner solar system some 20-30 thousand years ago. Comet Encke, along with the other debris, now resides in a short period eccentric orbit of the sun of a little over three years. Over this time, an orbital ring of debris has formed that the Earth intersects, resulting in, among other meteor showers, the Southern and Northern Taurids in October to November, and their daylight counterparts, the beta-Taurids and zeta-Perseids, in June and July. Due to precession of the perihelion of these orbits, high density regions of this debris ring intersect Earth's orbital path four times every complete cycle of the perihelion, i.e. roughly every 6000 years. This origin for the Taurid meteor stream is accepted in mainstream astronomy, but its consequences in terms of coherent catastrophism are frequently disputed, often on the basis that the geological and archaeological evidence is lacking (Chapman & Morrison, 1994). That was until evidence for the YD impact hypothesis began to accumulate.

### 2.2. Geology

Although this section is under the title 'Geology', it is really a composite of several branches of natural science from geology and anthropology through to climatology. It concerns evidence for an abrupt and cataclysmic event at the boundary of the YD period (circa 10,900 – 9,600 BC). We will only describe the evidence briefly here, which is apparently coeval and reported to include;

- Analysis of the geology of the Scablands and similar features across North America indicating sudden melting of the Laurentide ice sheet and immense flooding across large areas of North America.
- An abrupt change in climate to much colder and drier conditions for over 1000 years.
- Analysis of Greenland ice-cores and archaeological sites across North America, which reveal unusual 'spikes' in the concentration of particular substances, especially platinum, signalling a major event potentially of cosmic origin.

- The apparent, near simultaneous extinction of many megafauna across the North American continent.
- An apparent sudden change in human culture in North America, i.e. the end of Clovis culture.
- A distinct layer of black or grey deposits across large areas of the North American continent and Northern Europe called the 'black mats'.
- Widely dispersed indicators of an immense event, e.g. nanodiamonds, magnetic spherules and high-temperature melt glass.

The evidence and proposed mechanisms for this event are keenly debated right now. Recent publications (Firestone et.al., 2007; Kennet et.al., 2009; Petaev et.al., 2013; Wittke et.al., 2013; Holliday et.al., 2014; van Hoesal et.al., 2014; Kennet et.al., 2015; Moore et.al., 2017) in highly regarded academic journals can be found arguing in favour or against the published evidence and a leading candidate mechanism; a major cometary encounter around 10,890 BC that primarily affected northern latitudes, especially the Laurentide glacial ice sheet that covered Canada at the time, and Northern Europe.

The proposed theory of a sufficiently large-scale cometary encounter does appear to be able to explain much of this evidence. However, a major problem with this theory is a lack of understanding of the details of such an encounter, especially the various physical signals it would create. Of course, if there was an archaeological record of this event, especially a written record, then it might be able to confirm the hypothesis. But archaeological evidence from that period or before is very rare, and it is also generally thought that any form of writing, even proto-writing, did not appear until around 7000 BC in central Europe, far too late.

### 2.3. Archaeology

Göbekli Tepe, often called 'the world's first temple', is an ancient megalithic site in present-day southern Turkey, not far from the border with Syria. Excavations over the last two decades by a team led by Klaus Schmidt have uncovered a fascinating sequence of roughly circular enclosures, consisting mainly of upright megalithic slabs and rough stone walls (Schmidt, 2003; Schmidt 2010). Low and high-relief carvings adorn these megaliths, including many zoomorphic figures in various postures as well more abstract symbols. The variety and quality of these carvings are described by Schmidt, but until now their meaning has remained obscure. Many animal remains have also been uncovered in situ (Peters & Schmidt, 2004), covering a wide range of spe-

cies, mainly mammals but also a few birds and the occasional fish. Importantly, several radiocarbon dating analyses have been carried out. The earliest calibrated date of the organic content of some wall plaster from one of the enclosures (Enclosure D) corresponds to an incredible 11,530 BP  $\pm$  220 years (Dietrich & Schmidt, 2010). This is just at the end of, or shortly after, the YD period. This begs the question, is there any archaeological evidence here of the proposed event that initiated the YD period over 1000 years earlier?

As they are central to this work we will describe in detail a few of the key pillars of interest and their corresponding carvings. The key to unlocking our interpretation of GT is pillar 43, Enclosure D, also known as the 'Vulture Stone' (see Figure 1). Enclosure D is formed of a rough circular wall with eleven large upright megaliths embedded into its inner surface (once there were perhaps twelve), protruding upwards and inwards. Near the centre of the enclosure stand a pair of massive hammer-shaped megaliths, each weighing around 15 tonnes with some anthropomorphic features. We will come back to them. Pillar 43 is embedded into the north-west of the enclosure. Striking images of this pillar can be found in the academic literature and across the internet. Indeed, pillar 43 is one of the defining images of Göbekli Tepe, and has been called 'the world's first pictogram'.

In Figure 1, starting at the bottom, we can see a large figure of what appears to be the head and neck of a bird - perhaps a duck, goose or swan. Above this, is the clear depiction of a scorpion. Above the scorpion appears to be the figure of another bird, this time having out-stretched wings. The downward-curving beak gives the clear impression of a vulture or eagle in flight, with the left-hand wing raised nearly vertically and the right-hand wing held horizontally. To the right of the flying vulture/eagle appears the figure of another bird - this time resembling a crane or flamingo and bent in the middle to form an obtuse angle. Right of this latter bird is a downward wriggling snake or fish with a large crane/flamingo head. Underneath the snake/fish we can see a rather squat bird-like shape. To the left of the scorpion and long-necked bird we can just make out the head and front legs of perhaps a dog or wolf. Lastly, at the bottom of the pillar is the outline of a small headless man, while on the right of the 'downwards wriggling snake/fish' are two abstract 'H' or 'I' symbols. A few smaller figures are also carved into this main region of pillar 43, but we do not attempt to identify them here. Moreover, it is not important for our interpretation to precisely identify the species of animals depicted - our description above is sufficient for our analysis. For reasons that will become clear, we call this part of the pillar the 'date stamp'. Above all these figures are two rows of nested 'v-shapes', and above these at the top of the pillar are a row of three 'handbags', each with an accompanying small zoomorphic carving. The left-most 'handbag' accompanies another 'bentbird' figure, although this particular bird is slightly different to the previous one, in that it has small arms or wings and the downward wriggling snake or fish is absent. The middle 'handbag' is accompanied by a standing or charging quadruped of some type, perhaps a gazelle, goat or ibex, with large horns or ears bent backwards over its body. Alternatively, if it is pictured facing the other direction, it might depict a crouching rat, with a long tail over its back. The rightmost 'handbag' accompanies a downward crawling quadruped, giving the impression of a frog.

Most importantly, a circle is carved into the visual centre of the pillar, and placed just above the right-hand part of the right-most horizontal wing of the vulture. This circle is somewhat smaller than the main animal figures of the date-stamp.

Next, we turn to one of the massive hammer-like central pillars in Enclosure D, shown in Figure 2 with details shown in Figures 3a to 3c. It stands over 5 m tall. Only the pillar column and base are decorated - the head is blank. Several anthropomorphic features are clearly visible; arms with hands nearly clasped at the front above a belt with a large stylised buckle (Fig 3a) and adorned with apparently abstract H and C-symbols, although some of the C-symbols are reversed. A fox is held under the right arm of the pillar (Figure 3b), and a brooch or necklace (Figure 3c) consists of a 'punctured' circle above an upturned crescent but below another H-symbol. Interestingly, this particular H-symbol also appears to be 'punctured' (has a dimple in the middle) indicating that an attribute of this particular H-symbol is similar to that of the punctured circle below it.

Finally, we turn to two more hammer-shaped pillars (Figures 4a and 4b). These are wall pillars from Enclosure A and D respectively. Starting from the top, we see in Figure 4a the series (aurochs, fox, crane), while in Figure 4b we see the series (aurochs, boar, crane).

In the next section we provide a complete (except for the v-shapes) and coherent interpretation of all the symbolism described above. If correct, the implications are staggering. In the following we use freely available software (stellarium 0.15) to investigate the position of astronomical objects as seen from specific places at a specific time, and we use the terms 'asterism' and 'constellation' interchangeably.






Figure 1. Pillar 43, Enclosure D, also known as the Vulture Stone of Göbekli Tepe. Part a) the actual pillar in-situ partly obscured, b) replica in Sanliurfa Museum. Clearer images of this pillar, especially the obscured lower portion, can easily be found via the internet. Images courtesy of Alistair Coombs.



Figure 2. Pillar 18, one of the two central pillars from enclosure D (Image courtesy of Travel The Unknown).



Figure 3. Close-ups of pillar 18, Enclosure D. Part a) shows the belt and belt buckle), part b) shows the fox held under its right arm, while part c) shows the 'eclipse brooch' under the head (images a) and b) courtesy of Travel The Unknown, image c) courtesy of Alistair Coombs).

# 3. INTERPRETATION OF SYMBOLISM AT GÖBEKLI TEPE: WHAT DOES THE FOX SAY?

### 3.1. Pillar 43, Enclosure D - the Vulture Stone

We begin by noting the carving of a scorpion on pillar 43, a well-known zodiacal symbol for Scorpius. Based on this observation, we investigate to what extent other symbols on pillar 43 can be interpreted as zodiacal symbols or other familiar astronomical symbols. The possibility that ancient sites have astronomical significance in terms of alignment or symbolism has a long history; see for example theories about the famous Lascaux cave paintings, circa 15000 BC (Rappengluck, 2004).

Of course, an astronomical interpretation is not mandated by the presence of the scorpion; one might attempt interpretation instead in terms of hunting or migration patterns, mythology, or any other coherent system or framework. Indeed, we must also consider the possibility that the symbols on Pillar 43 were not intended to convey any specific meaning, beyond depictions of common animals. However, our basic statistical analysis (see later) indicates our astronomical interpretation is very likely to be correct. We are therefore content to limit ourselves to this hypothesis, and logically we are not required to pursue others. We now describe the evidence and logic for this interpretation.

See Figure 5 for a view of the relevant part of the sky for the following discussion. The constellations shown correspond to those we are familiar with today (Western Lore in stellarium). We consider especially the neighbourhood around Scorpius. We suggest the vulture/eagle on pillar 43 can be interpreted as the 'teapot' asterism of our present-day notion of Sagittarius; the angle between the eagle/vulture's head and wings, in particular, agrees well with the 'handle', 'lid' and 'spout' of the teapot asterism. We also suggest the 'bent-bird' with downward wriggling snake or fish can be interpreted as the '13th sign of the zodiac', i.e. of our present-day notion of Ophiuchus. Although its relative position is not very accurate, we suggest the artist(s) of pillar 43 were constrained by the shape of the pillar. These symbols are a reasonably good match with their corresponding asterisms, and they all appear to be in approximately the correct relative locations. We are unsure how to interpret the squat bird to the right of the scorpion. It might represent the claws of our presentday notion of Scorpius, or another asterism not currently used. This possibility does not affect our statistical analysis or conclusions.

Next, we consider the goose/duck symbol at the bottom of the pillar. According to our present-day

notions of the zodiacal signs, it should correspond to Libra. And indeed, Libra can be viewed as a swimming or floating bird, with upright neck and upturned tail. Moreover, this view of Libra as a swimming long-necked bird is probably more intuitive than our current symbol for Libra - the Scales. One could argue that the form of the carving of the longnecked bird does not precisely fit the Libra constellation in terms of the position of corresponding stars. However, this symbol remains partly obscured, and moreover it is possible the artist(s) of Pillar 43 did not intend to depict an accurate star-map of the sky rather their intention was perhaps to provide a symbolic representation of the order and approximate placement of the constellations as they saw it, sufficient to enable interpretation of pillar 43.

Next, consider the figure to the left of the scorpion. If our interpretation is correct, this should correspond to Lupus the wolf. And indeed, this figure is a good representation of a dog or wolf, although only the head and front legs are currently visible. At this point, with these symbols identified and in approximately the correct relative locations, the case for this interpretation of the date stamp is quite strong, but much more evidence is required, given the implications.

Let us now consider another feature of pillar 43. We suggest the carved circle in the visual centre of pillar 43 can be interpreted as the sun, and the pillar is communicating a date, i.e. it is a 'date stamp'. Normally, the zodiacal epoch is defined by the position of the sun being 'in' a particular zodiacal sign at sunrise/sunset on one of four auspicious dates in the year; the spring equinox, summer solstice, autumnal equinox or winter solstice. Using stellarium it is easy to see, when the location is set to Sanliurfa in southern Turkey (which is about 10 miles from Göbekli Tepe) and when we consider these four events<sup>1</sup>, that the hypothetical date stamp likely corresponds to one of the following four dates (with an error of around ± 250 years – see Figure 6);

2,000 AD – Winter solstice 4,350 BC – Autumnal equinox 10,950 BC – Summer solstice 18,000 BC – Spring equinox

These dates correspond to those when, according to stellarium, the sun is slightly above the spout of the teapot asterism of Sagittarius, i.e. when the circle-sun is just above the right wing of the vulture on the pillar. Note, that it does not matter if we use the morning sunrise or evening sunset to locate the zo-diacal sign – they give the same result. However, the orientation of the constellations with respect to the horizon does depend on the choice of sunrise or sunset, and for the best agreement with Pillar 43 we choose the sunset.

Let us now consider these dates. We understand Göbekli Tepe is an authentically ancient site, and we can certainly rule out 2,000 AD. Given the established radiocarbon date we can also rule out 4,350 BC. Of the remaining two dates, by far the closest to the radiocarbon date is 10,950 BC, based on the summer solstice, and we suggest therefore that this is the most likely date. When the uncertainty in this date estimate is taken into account, it is in very good agreement with an estimate for the date of the proposed YD event, 10,890 BC (Petaev et.al., 2013).

This makes a strong case for this interpretation of pillar 43 – that it is referencing *circa* 10,950 BC, and hence the YD event. Certainly, we know of no reason to question the accuracy of stellarium. However, given the implications of this interpretation, further evidence is desirable.

Confidence in this interpretation can be improved further by considering the meaning of the 'handbags' and their accompanying figures at the top of the pillar. The date stamp corresponding to 10,950 BC is based on the summer solstice. Once again, using stellarium and Sanliurfa, if we locate the corresponding zodiacal sign on the preceding solstices and equinox we find the following sequence;

Spring equinox 10,950 BC = Virgo Winter solstice 10,950 BC = Gemini Autumn equinox 10,951 BC = Pisces

Now consider Figure 7, which shows the relevant constellations. Virgo at sunset can be interpreted as a downward crawling four-legged creature. Gemini at sunset can be interpreted as a standing quadruped. And Pisces at sunset can be interpreted as an angled creature. These notions agree very well with the three smaller zoomorphic carvings accompanying the three handbags, i.e.

Virgo = downward crawling frog Gemini = charging ibex Pisces = bending bird

Thus, we can interpret each handbag as indicating the preceding equinox or solstice. Indeed, the handbag symbol can be interpreted as a pictorial representation of a sunset (or sunrise), with the semi-circle representing the half-disc of the sun as it disappears below (or appears above) the horizon. We suggest

<sup>&</sup>lt;sup>1</sup> Equinoxes are determined by finding the date when the sun intersects the equatorial plane. The summer solstice is determined by finding the date when the sun has the highest latitude. The winter solstice is determined by finding the date when the sun has the lowest latitude at its highest point of the day.

the pillar therefore provides the four zodiacal signs of an entire year in the correct temporal order.

At this point we should take stock. According to this interpretation we have (vulture/eagle, scorpion, swimming bird, bending bird with wriggling fish/snake, wolf, lone bending bird, ibex, frog) = (Sagittarius, Scorpio, Libra, Ophiuchus, Lupus, Pisces, Gemini, Virgo). We ask, what is the probability that it is entirely coincidence that these patterns match each other, taking into account that some, e.g. Libra = swimming bird, might be abstractions rather than one-to-one pattern matches, and given that they have been placed in approximately the correct spatial locations? Our statistical analysis suggests it is less than one in 5 million (see Appendix). Based on this estimate we conclude that the probability that Pillar 43 is not a symbolic representation of the date 10,950 BC ± 250 years is very small indeed.

Finally, for Pillar 43, we can also estimate the probability of the perfect match of the date stamp to the YD event – it is around 500:6500, i.e. around 8%. This suggests an interpretation for the little headless man at the bottom; it is indicating probably the worst day ever in human history since the end of the ice age; the hypothetical YD catastrophe.

It is also worth noting that the patterns being matched here are animal symbols from a thirteen-thousand-year old megalith with the standard set of constellations or asterisms known today. We are not surprised that essentially the same stars are used in each case, but we do find it very interesting that similar patterns are used in most cases, because these are much more arbitrary. However, in most cases, it appears the people of GT had different interpretations for these patterns, i.e. they all appear to be individual animals with specific poses.

With this basic understanding that the animal symbols are very likely to be constellations, we might be able to decode much more of GT. But before we move on to other pillars, we provide an interpretation for the abstract 'H-symbols' and nested 'v-signs' carved onto pillar 43. One possibility is that

the H-symbols represent the position of Vega and/or Deneb, as both these stars would have appeared somewhat higher in the sky and slightly to the right (north) of the 'downward wriggling snake' (Serpens) around 10,950 BC. These bright stars would have been pole-stars in earlier millennia (Vega in circa 12,000 BC and Deneb in circa 16,000 BC), and it is possible that the people of Göbekli Tepe still referenced at least one of them, and even continued to use them to define north or a preferred direction. This possibility is supported by the general orientation of enclosure D [16], which is in the region of 5 to 10 degrees west of true north. This correlates reasonably well with the position of Vega in 10,950 BC, which would have been around 8 degrees west of true north at the sunset of the summer solstice. Vega and Deneb would have had an altitude of 42 and 67 degrees respectively at the time, and so both should have been visible from enclosure D (GT is built on the south side of a hill, near the top, on ground with a shallow gradient). Moreover, it has been suggested that Deneb also makes an appearance in the Lascaux caves (Rappengluck, 2004). Magli instead suggests the orientation of GT was designed to provide a good view of the rising of Sirius (Magli, 2016). While clearly a possibility, Magli does not provide any symbolic or statistical arguments to support this view. Others also suggest the alignment of GT is likely oriented to a feature in the southern sky, because GT is built on the south side of a hill-top (Gonzalez-Garcia, 2016). We agree that observations to the south might have been a focus for the people of GT (see our later discussion of the Taurid meteor stream, which appears towards the south), but this does not preclude alignment of the central pillars towards another preferred direction. We suggest this preferred direction is a North/South axis defined relative to these earlier pole stars. In any case, the potential alignment of enclosure D towards any specific celestial object is not an important aspect of our interpretation as it does not feature in our statistical analysis and it makes no impact on our conclusions.




Figure 4. Wall pillars with three animal symbols in series. Part a) is pillar 2 from Enclosure A, while part b) is pillar 38, Enclosure D (images courtesy of Travel The Unknown).

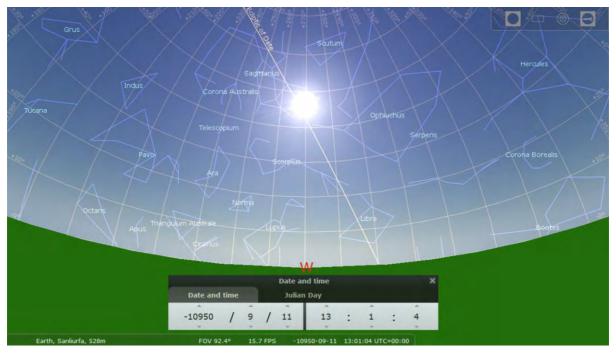


Figure 5. Constellations around Scorpius (Western Lore).




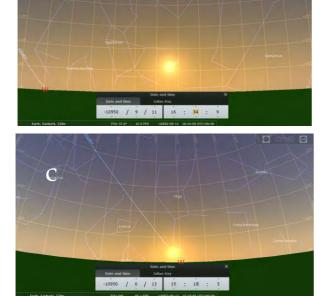
Figure 6. The sky at 10700 BC (a) and 11200 BC (b), as seen from Sanliurfa (near GT) as predicted by stellarium, from which an error estimate in the date stamp of 250 years is obtained.

Regarding the 'v-shapes', we expect they are used for counting, but it is not clear what is being counted. Given their apparent expertise in astronomy, it is perhaps possible that these symbols can be used to refine the date stamp further, or perhaps they refer to the date when the pillar was 'written'. For example, they might refer to the position of the moon, planets, comets or other astronomical objects or events.

To summarize, we suggest it is very likely that;

- Low relief carvings of animals on pillars generally represent constellations (asterisms).
- Pillar 43 is a date stamp corresponding to  $10,950 \text{ BC} \pm 250 \text{ years}$ .

However, our interpretation of some of the more abstract symbols and connection to the YD event is rather speculative at this point.



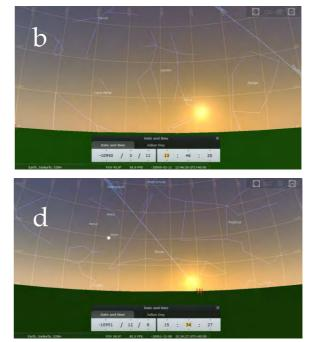


Figure 7. Setting of the sun as seen from Sanliurfa (near GT) around 10,950 BC as predicted by stellarium. Parts a,b,c, and d show the situation on the summer solstice (main date stamp), spring equinox (right handbag), winter solstice (centre handbag), and autumn equinox (left handbag) respectively.

### 3.2. Pillar 18, Enclosure D

a

The symbolism of this central pillar is mainly abstract; the fox is the only animal carved here, but its meaning is unknown. This presents us with a cosmic riddle. Given the astronomical theme, and the pres-

ence of the fox symbol (which according to our interpretation should represent an asterism), it is sensible to enquire whether other symbolism is also astronomically related. Indeed, given the date stamp on Pillar 43 coincides with the hypothetical YD event, and a leading mechanism for the YD event is related to comets, it is sensible to ask whether other symbolism is specifically related to comets and meteor showers. As far as we are aware, this connection (between GT symbolism and comets) was first proposed by Collins (Collins, 2014), but his arguments are limited. The evidence he provides is summarized as follows;

- The belt buckle, consisting of nested 'U' shapes is a good representation of the bow shock wave that a bolide creates as it penetrates Earth's atmosphere. Collins provides a very clear comparison of the two.
- The fox symbolism indicates a kind of 'cosmic trickster', and fox tails have occasionally been used to represent comets in folklore and myth. But wolves are more often thought to symbolise comets. Perhaps myths of the fox and wolf are linked.

Let's consider these suggestions in turn;

- The belt buckle is an excellent likeness of the very specific bow shock wave of a hypersonic spherical object. The imagery Collins provides is striking (Collins, 2014). But actual images of bow shock waves generated by meteoroids are rare, to say the least (we do not know of any), and Collins does not provide a source for his evidence. We conclude this is potentially good evidence, but we are curious about how the people of GT could so accurately describe it? It potentially suggests that some comets were large and easily visible in this historical period, in agreement with coherent catastrophism.
- The fox symbol is problematic. It is frequently seen elsewhere at GT, and fox animal remains are some of the most common. It seems more likely to us that, in line with our interpretation, the fox symbol also represents a constellation. But which one?

Given our astronomical interpretation of the symbolism at GT, what other features can be viewed as evidence for observation of comets?

• Snakes are the most prevalent motif at GT, although none appear on pillar 18 itself. Snakes and serpents are often indicators of death and destruction in mythology (Mundkur, 1983), although they have also been used to portray re-birth and healing, as well as poison. However, our interpretation strongly indicates that low-relief animal symbols represent constellations rather than an abstract concept such as death and destruction. But, the snake/serpent appears to be unique at GT.

According to Peters & Schmidt (Peters and Schmidt, 2004) while the snake/serpent is the most popular motif by far, no snake animal remains have been found. This contrasts with all the other animal symbols for which copious animal remains have been found. In fact, the most prevalent animal motifs are, in order (snake, fox, boar, crane, aurochs). In terms of animal remains we have, in order (gazelle, aurochs, wild ass, mouflon, fox, boar). Even fish remains have been found, but not a single snake. This singles out the snake symbol as potentially having a different meaning to the other animals. Given the many threatening postures assumed by snake motifs at GT, the relationship snake/serpent = death and destruction is viable, but far from certain. Comets are certainly dangerous and destructive. Moreover, the serpent motif is a good symbolic representation of a meteor track.

- The H-symbols on the belt, according to our interpretation, indicate bright stars or pole stars. In addition, the crescent shapes can be interpreted as phases of the moon, given the astronomical theme. So perhaps the belt indicates these 'beings' are not of this earth, and instead they 'inhabit the sky'? This supports the notion of comets, particularly as comets are easiest to see at night.
- The brooch or necklace symbol consisting of a circle above an upturned crescent (see Figure 3c) might indicate an eclipse of the sun. However, this is perhaps too literal an interpretation. In relation to comets it possibly represents a 'bringer of darkness', i.e. an attribute of comets referring to the obscuring ash cloud generated by a significant collision. That the putative eclipse symbol and the H-symbol above it are both 'punctured' or dimpled, suggests that the 'darkness' aspect of the eclipse symbol also applies to the H-symbol in this case, i.e. a cometary encounter sufficient to obscure sun, moon and stars.

To summarize this section, our interpretation supports the suggestion that the symbolism of Pillar 18 is related to comets and their disastrous consequences. Yet although a reasonable hypothesis in view of the date stamp alone, it is still quite speculative, and the vulpine aspects of the fox carried under one arm and the fox-pelt loin cloth are curious. What does the fox say?

Before we provide an answer to this question, it is worth considering the implications of what we have learnt so far. If this interpretation is correct then it implies that;

- Göbekli Tepe itself was used, in addition to whatever other functions it had, as an observatory, and this provides a reason for its construction on a hill-top.
- Existence of a date stamp in terms of asterisms indicates knowledge of precession. Thus, it is very likely the people of Göbekli Tepe were making accurate measurements of Earth's precession from around 10,950 BC onwards, and they had a good understanding of this process, at least from an observational perspective.
- To reach this level of understanding, and to have sufficient confidence in it to encode it in a large megalithic structure, which undoubtedly requires considerable effort and organisation, observations of precession had very likely been made for many centuries, and quite likely many millennia, before the construction of enclosure D. The general orientation of the structures towards the pole stars of earlier millennia reinforces this view, and suggests observations possibly as far back as 12,000 BC, or perhaps even earlier.
- The people of Göbekli Tepe considered it important to record the Earth's precession over very long timescales in a very visible and enduring fashion. What was their motivation? Quite possibly, it was to communicate to potentially sceptical generations that followed that a great truth about the ordering of the world was known, and that this truth was important for their continued prosperity, and perhaps survival.
- Pillar 43 is embedded in the rough stone wall of enclosure D, which has been dated to around 9,530 BC to within 220 years. Yet the date stamp of pillar 43 corresponds to around 10,950 BC (to within 250 years). It is therefore very likely that Pillar 43 was constructed between these two dates, possibly just before the rough stone wall. Moreover, other demonstrations by this culture of their specialised knowledge of stone-working and astronomy might have existed between these dates in the YD period. Given the considerable lead-time in developing this knowledge, we should not rule out even earlier demonstrations of these specialisms before the YD period.
- The symbolism encoded on pillar 43, including the date stamp, the 'sunset' icons, the correct ordering of the preceding zodiacal signs, and the 'H-symbols', demonstrates an early form of proto-writing existed at some point between 10,950 BC and 9,530 BC, at least for astronomi-

cal observations. Given that the concepts represented in the pillar require communication over very long timescales, a similar form of proto-writing might have been in existence for many centuries, and possibly millennia, even prior to 10,950 BC. For example, there are many instances of paleolithic cave art involving similar animals and other repeated abstract symbols (von Petzinger, 2016).

We make a final suggestion in this section, that the date stamp on Pillar 43 indicates that the people of GT, (i.e. the people who built Pillar 43, or their ancestors), might have witnessed the proposed YD event and encoded the mechanism for the event at Göbekli Tepe. Indeed, perhaps Pillar 43 can be viewed as a memorial of this event.

### 3.3. Other pillars

To interpret the vulpine aspects of the central pillar we need a better understanding of the fox symbol. According to our interpretation, it should represent a constellation. We see the fox symbol elsewhere at GT. Let's consider two other pillars that show a sequence of three animal symbols (these are the only pillars known to us with three animal symbols in a vertical series). First consider pillar 2, Enclosure A, which depicts the sequence (aurochs, fox, crane). According to our interpretation all three symbols represent asterisms, and the crane specifically represents Pisces. It is then sensible to consider the possibility that these three symbols represent neighbouring asterisms, i.e. the fox symbol represents a neighbour of Pisces, and the aurochs is a neighbour of the fox. Let's also consider pillar 38, Enclosure D, which depicts the sequence (aurochs, boar, crane) (Schmidt, 2003). Now this is apparently inconsistent. How is it possible for two different asterisms to be directly between the same pair; aurochs and crane? What is the meaning here?

To answer this question, we can make use of the hypothesis that a primary function of GT was to observe the night sky with a focus on comets, and in particular their associated meteor showers. When we use stellarium to investigate if any meteor showers radiate from near Pisces in 9,530 BC we find (see Figures 8 and 9), very interestingly, that the radiants of both the Northern and Southern Taurid meteor showers cross this region of the sky from early December to early February. In fact, according to stellarium, the Northern Taurids take the path (Pisces, Aries, Taurus), while the Southern Taurids take the path (Pisces, Cetus, Taurus). However, stellarium does not take account of the change in position of the radiants of these meteor showers over long timescales. To understand how the sky would really have looked in the period 9,530 BC we need to take account of precession of the nodes of their orbits. A good estimate of this rate of precession (Asher & Clube, 1998) is that it is around 6 degrees of longitude in the plane of the ecliptic in the direction of Aquarius, for both meteor streams, per 1000 years backwards in time. Therefore, in 9,530 BC when the rough stone walls were built, these radiants would all be shifted towards Aquarius by around 70 degrees, or just over two zodiacal constellations. Their latitude with respect to the ecliptic plane would have changed little, i.e. remained within ± 10 degrees, so the northern branch would have taken the path (Capricornus, Northern Aquarius, Pisces) while the southern branch would have taken the path (Capricornus, Southern Aquarius, Pisces). Noting the good match of the aurochs symbol with the constellation of Capricornus, this suggests the fox and boar represent northern and southern asterisms of Aquarius. By visual inspection, we suggest the fox represents the northern asterism, but we find it difficult to see right now how the boar represents the southern asterism of Aquarius. If our reading of the symbols on these pillars is correct (see Schmidt, 2003), we estimate<sup>2</sup> the probability that this observation is purely coincidental is around 2%.

Let's summarize what has just happened. The proposal that low-relief animal symbols (except the snake) represent asterisms is almost certainly correct. But we are far less certain about the proposal that GT was designed to monitor comets and their meteor showers. We then find an apparent contradiction of our first proposal that is resolved when we apply the second proposal. Logically, this implies significantly improved confidence in both proposals.

Altogether, this now makes a strong case for the meteor shower/comet hypothesis. Moreover, GT is ideally placed to observe these particular meteor showers, which would have been visible high in the southern sky for much of the night for a few winter months of each year in 9,530 BC.

To summarize this section, this match between the paths of the Northern and Southern Taurids in 9,530

<sup>2</sup> The probability for three consecutive animal symbols to describe the radiant track of a meteor shower is not very different to the probability for two animal symbols to do the same because meteor tracks tend to be quite linear. Therefore, the probability that it is a coincidence that both pillars describe the radiant tracks of meteor showers can be estimated as  $(m.C/y.t)^2$ , where m is the number of currently known meteor tracks that cross three constellations, y is the number of visible constellations, t is the average number of neighbours each constellation has, and t is a factor that takes account of the correlation between meteor tracks, i.e. t if there is no correlation and t if there is perfect correlation. We estimate t if the source t if there is perfect correlation. We estimate t if the Northern and Southern Taurids, at least, are highly correlated). This gives an estimate of t is not very different to the probability of t is t in the probability of t in the probability t is t in the probability t in the probability t is t in the probability t in the probability t in the probability t is t in the probability t in the

BC and the carvings on these two pillars suggests that in addition to our earlier statements;

- The fox/boar symbols correspond to northern/southern asterisms of Aquarius.
- A focus of observations at GT is on comets and meteor showers.
- Special attention is paid to the Northern and Southern Taurids.
- The fox symbolism on the central pillar in Figure 2 indicates this pillar is referencing the Taurid complex, possibly the Northern Taurids.

### 4. CONCLUSIONS

According to the catastrophist viewpoint, the Younger-Dryas event was probably caused by a cometary encounter with the Taurid complex. Can we now confirm this? No. What we can say is the following;

- It is very likely that the people of GT had been keen astronomers for a very long time, and the low-relief carvings of animals (except snakes) symbolise specific asterisms. Pillar 43 very likely refers to the date 10,950 BC ± 250 yrs.
- There is a consistent interpretation of much other symbolism at GT in terms of the YD event as a cometary encounter, which supports the theory of coherent catastrophism. But we cannot be as confident in this proposal as the proposal for the date stamp. Other evidence from further excavations at GT and other sites may help to clarify this. Evidence linking GT to coherent catastrophism is as follows;
- 1) A great deal of physical evidence from a wide range of earth sciences appears to support the proposal that a major event occurred around 10,890 BC. A leading candidate for this event is a cometary encounter consistent with coherent catastrophism. The date stamp on pillar 43 corresponds closely with this date.
- 2) That the people of GT remained interested in this date even several millennia later suggests it was a very important event that had a significant impact on their cultural development.
- 3) The headless man on pillar 43 indicates the event lead to loss of life.
- 4) Symbolism on pillar 18 is consistent with an event of cosmic origin. The fox symbolism, in particular, suggests a cosmic event originating from a specific position. The belt-buckle, 'eclipse' and snake symbols are consistent with a cometary encounter. But the symbolism on pillar 18 might be consistent with other astronomical interpretations as well that we have not considered.

5) Pillars 2 and 38 indicate a special interest in the Taurid meteor stream, the same meteor stream proposed responsible for the YD event and the current period of coherent catastrophism. But the series of asterisms on these pillars might be consistent with other astronomical interpretations as well that we have not considered, or they might be entirely random sequences with no meaning. The statistics of the match certainly favours the Taurid meteor stream hypothesis, but they are not strong enough to be certain about this.

6) When all this evidence is considered together, it makes a strong case for the YD event as a cometary encounter, and hence for coherent catastrophism, that had a profound effect on the people at GT.

The proposal that Göbekli Tepe was, among other things, an observatory for monitoring the night sky, especially the Taurid meteor stream, because of the disastrous consequences of the YD event appears to be the most complete and consistent interpretation of its symbolism yet developed. Certainly, no other interpretation has the level of statistical support described here.

The implications of coherent catastrophism are profound, both for how we interpret evidence of past events (archaeology, geology, anthropology, climatology etc.), and potentially for how we plan for the future. Much more archaeology waits to be performed at Göbekli Tepe and neighbouring sites like Karahan Tepe. It will be very interesting to see how the additional evidence from these sites accumulates. Meanwhile, it seems prudent to take coherent catastrophism seriously.

### Appendix: statistical test

Our hypothesis is that the low-relief symbols at GT (except snakes) usually represent star asterisms, and particularly on Pillar 43 they are used to represent a date close to 10,950 BC. Our challenge is to provide evidence to support this.

Here we tackle this problem by asking the following question: 'Given the symbolism at GT, by considering all permutations of the available animal symbols at GT how many configurations of Pillar 43 can be found that are a better fit than the current one'. A 'better fit' is any permutation of symbols that provides a closer fit to the asterisms we suggest are symbolised in Pillar 43. In simple terms, we are asking 'Given all the possible animal symbols that could have been carved on Pillar 43, how likely is it that the actual ones were chosen by pure chance, considering that they fit the asterisms for the date stamp better than almost any other combination?'

The probability that Pillar 43 does not represent the stated date is then simply 2(P+1)/Q, where P is the number of permutations that are better than the existing configuration, and Q is the number of all possible permutations. The factor of 2 arises because the 'handbag' symbols on Pillar 43 can equally be read left-to-right or right-to-left.

We can assume that any animal symbol found at GT can be used to replace the existing ones. The value of Q is then  $X^n$ , where X is the number of different animal symbols at GT and n = 8 is the number of animal symbols we consider on Pillar 43. Table 1 shows that, currently, X = 12, although this number might increase as further excavations at GT are carried out and more images become available. Hence Q is around 430 million.

One could argue that animal symbols on pillar 43 are unlikely to be repeated, i.e. we should eliminate any permutations that result in two or more symbols of the same kind appearing on Pillar 43. In this case, Q equals 8! multiplied by  $C^8_X$ , where C is a binomial coefficient (the number of different ways 8 symbols can be selected from a pool of X symbols), and 8! reflects the number of ways those 8 symbols can be arranged on the pillar. In this case, with X = 12, Q is around 20 million.

P+1 can be expressed as the product of (1 + the number of better symbols) for each position on Pillar 43. Again, we can ignore repeated symbols if they occur.

Table 1 shows the result of our analysis. That is, it shows the number of animal symbols at GT that we consider at least as good a fit as the existing symbol at that position on Pillar 43. We therefore conclude that the probability that Pillar 43 does not represent the date 10,950 BC is around one in 100 million, or one in 5 million if we neglect permutations with repeated symbols on Pillar 43. Considering these odds, it seems extremely likely that Pillar 43 does indeed represent the date 10,950 BC, to within 250 years.

These estimates only take into account the orientational ordering of animal symbols on Pillar 43 around the central scorpion symbol, given the pool of 12 animal symbols in Table 1. They do not take into account the accuracy with which these symbols are placed on Pillar 43 within this order. For example, these statistical estimates become even more significant if the good correlation between the location of the dog/wolf relative to the duck/goose and the vulture/eagle, and their corresponding asterisms, is considered. Taking into account the correlation between all statistical degrees of freedom would likely increase the significance of these estimates by a few orders of magnitude. Moreover, as more animal symbols are discovered at GT these estimates will become yet more significant, unless the new animal symbols are a better match for some of the asterisms suggested than the current set.

Table 1: Ranking of animal symbols according to how well they are perceived to fit the corresponding constellations that represent the date stamp 10950 BC suggested in the text. A few other animal symbols also appear at GT on the sides of pillars (e.g. wild ass, and possibly a wild sheep/mouflon), but their images are currently obscured.

| Symbol                 | Asterism    | Rank |
|------------------------|-------------|------|
| Scorpion               | Scorpio     | 1    |
| Bending bird           | Pisces      | 1    |
| Duck/goose             | Libra       | 1    |
| Dog/wolf?              | Lupus       | 1    |
| Eagle/vulture          | Sagittarius | 1    |
| Bending bird with fish | Ophiuchus   | 1    |






Figure 8. Constellations around Pisces (the crane). The orange line indicates the ecliptic (zodiacal) plane.

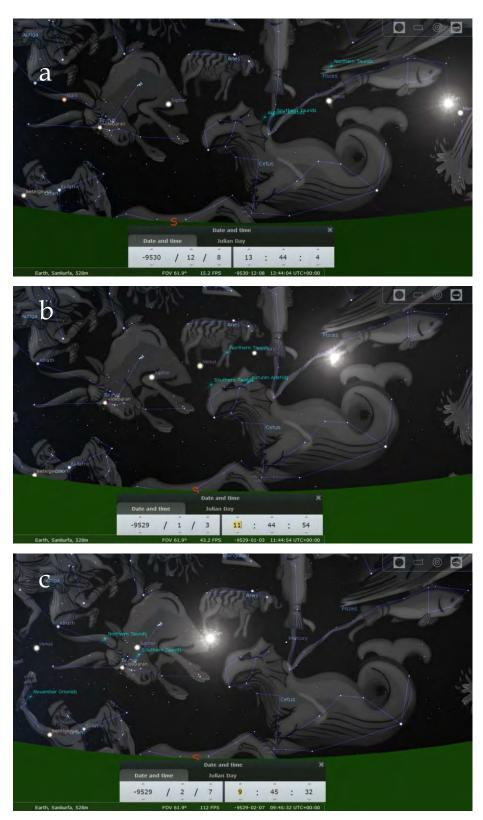


Figure 9. Paths of the Northern and Southern Taurid radiants, against the back-drop of present-day constellation symbols, as predicted by stellarium. Parts a, b and c show their positions at the earliest date (a), approximately their mid-date (b), and their end-date (c) in each year.

### **ACKNOWLEDGEMENTS**

We thank Bill Napier and David Asher for very helpful comments on the manuscript and guidance with the celestial mechanics of the Taurid complex. MBS thanks Alison Monk for recognising the significance of the

'handbags'. We also thank 'Travel The Unknown' (www.traveltheunknown.com) and Alistair Coombs for free use of their images and three anonymous referees for constructive comments.

#### **REFERENCES**

- Asher, D. J. and Clube, S.V.M. (1998) Towards a dynamical history of proto-Encke. *Celestial Mechanics and Dynamical Astronomy*, Vol. 69, iss. 1, 149-170.
- Chapman, C.R. and Morrison, D. (1994) Impacts on the Earth by asteroids and comets: assessing the hazard. *Nature*, Vol. 367, iss. 6458, 33-40.
- Clube, V. and Napier, W. (1982). The cosmic serpent, Universe Pub.
- Clube, V. and Napier, W. (1990). The cosmic winter, Wiley-Blackwell.
- Collins, A., (2014). Göbekli Tepe: Genesis of the Gods: The Temple of the Watchers and the discovery of Eden, Bear & Company.
- Dietrich, O. and Schmidt, K. (2010) A radiocarbon date from the wall plaster of Enclosure D of Göbekli Tepe. *Neo-Lithics*, Vol. **2**, iss. 10, 82-83.
- Firestone R. B., West, A., Kennett, J. P., Becker, L., Bunch, T. E., Revay, Z. S., Schultz, p. H., Belgya, T., Kennett, D. J., Erlandson, J. M., Dickenson, O. J., Goodyear, A. C., Harris, R. S., Howard, G. A., Kloosterman, J. B., Lechler, P., Mayewski, P. A., Montgomery, J., Poreda, R., Darrah, T., Que Hee, S. S., Smith, A. R., Stich, A., Topping, W., Wittke, J. H. and Wolbach, W. S. (2007) Evidence for an extraterrestrial impact 12,900 years ago that contributed to the megafaunal extinctions and the Younger-Dryas cooling. *Proceedings of the National Academy of Sciences* Vol. 104, iss. 41, 16016-16021.
- Gonzalez-Garcia, A. C. (2016) Lunar cycles, lunar extremes, and the minor standstill. *Journal of Skyscape Archaeology*, Vol. 2, 77-84.
- Holliday, V. T., Surovell, T., Meltzer, D. J., Grayson, D. K. and Boslough, M. (2014) The Younger-Dryas impact hypothesis: a cosmic catastrophe. *Journal of Quarternary Science* Vol. 29, iss. 6, 515-530.
- Kennett, D. J., Kennett, J. P., West, A., Mercer, C., Que Hee, S. S., Bement, L., Bunch, T. E., Sellers, M. and Wolbach, W. S. (2009) Nanodiamonds in the Younger Dryas boundary sediment layer. *Science*, Vol. 323, iss. 5910, 94.
- Kennett, J. P., Kennett, D. J., Culleton, B. J., Tortosa, J. E. A., Bischoff, J. L., Bunch, T. E., Daniel Jr., I. R., Erlandson, J. M., Ferraro, D., Firestone, R. B., Goodyear, A. C., Israde-Alcántara, I., Johnson, J. R., Jordá Pardo, J. F., Kimbel, D. R., LeCompte, M. A., Lopinot, N. H., Mahaney, W. C., Moore, A. M. T., Moore, C. R., Ray, J. H., Stafford Jr., T. W., Tankersley, K. B., Wittke, J. H., Wolbach, W. S. and West, A. (2015) Bayesian chronological analyses consistent with synchronous age of 12,835-12,735 Cal B.P. for Younger-Dryas boundary on four continents. *Proceedings of the National Academy of Sciences* Vol. 112, iss. 32, E4344-E4353.
- Magli, G. (2016) Sirius and the project of megalithic enclosures at Gobekli Tepe. *Nexus Network Journal* Vol. 18, 337-346.
- Moore, C. R., West, A., LeCompte, M. A., Brooks, M. J., Daniel Jr., I. R., Goodyear, A. C., Ferguson, T. A., Ivester, A. H., Feathers, J. K., Kennett, J. P., Tankersley, K. B., Adedeji, A. V. and Bunch, T. E. (2017) Widespread platinum anomaly documented at the Younger-Dryas onset in North American sedimentary sequences. *Scientific Reports* Vol. 7, 44031.
- Mundkur, B. (1983) The cult of the serpent, State University of New York Press.
- Napier, W. M. and Clube, S. V. M (1997) Our cometary environment. *Reports of Progress in Physics* Vol. 60, 293-343.
- Napier, W. M. (2010) Paleolithic extinctions and the Taurid complex. *Monthly Notices of the Royal Astronomical Society* Vol. **405**, iss. 3, 1901-1906.
- Napier, W., Asher, D., Bailey, M. and Steel, D. (2015) Centaurs as a hazard to civilization. *Astronomy & Geophysics* Vol. **56**, iss. 6, 24-30.
- Petaev, M. I., Huang, S., Jacobsen, S. B. and Zindler, A. (2013) Large Pt anomaly in the Greenland ice core points to a cataclysm at the onset of Younger Dryas. *Proceedings of the National Academy of Sciences*, Vol. **110**, iss. 32, 12917-12920.
- Peters, J. and Schmidt, K. (2004) Animals in the symbolic world of Pre-Pottery Neolithic Göbekli Tepe, southeastern Turkey: A preliminary assessment. *Anthropozoologica* Vol. 39, iss. 1, 179-218.
- Rappengluck, M. A. (2004) A paleolithic planetarium underground the cave of Lascaux Part 2. *Migration and Diffusion*Vol. 5, iss. 19, 6-47.

- Schmidt, K. (2001) Göbekli Tepe, southeastern Turkey, a preliminary report on the 1995-1999 excavations. *Paleorient* Vol. 26, iss. 1, 45-54.
- Schmidt, K. (2003) The 2003 campaign at Göbekli Tepe, southeastern Turkey'. *Neo-lithics* Vol. 2, iss. 3, 3-8. Note that Schmidt described the topmost pattern on Pillar 38 as a fox therein, but this is not clear. The fox symbol is always portrayed with a high aspect ratio and with a tail sticking straight out. The aurochs, however, is always portrayed with a low aspect ratio and with a tail hanging down. Therefore, it appears to us more likely that an aurochs is shown on pillar 38, Enclosure D.
- Schmidt, K. (2010) Göbekli Tepe the Stone Age Sanctuaries. New results of ongoing excavations with a special focus on sculptures and high reliefs. *Documenta Praehistorica* **XXXVII**, 239-256.
- stellarium 0.15, <a href="http://www.stellarium.org/en\_GB/">http://www.stellarium.org/en\_GB/</a>
- van Hoesel, A., Hoek, W. Z., Pennock, G. M. and Drury, M. R. (2014) The Younger Dryas impact hypothesis: a critical review. *Quaternary Science Reviews* Vol. 83, 95-114.
- von Petzinger, G. (2016) The first signs: Unlocking the mysteries of the world's oldest symbols, Atria Books.
- Wittke, J. H., Weaver, J. C., Bunch, T. E., Kennett, J. P., Kennett, D. J., Moore, A. M. T, Hillman, G. C., Tankersley, K. B., Goodyear, A. C., Moore, C. R., Daniel Jr., I. R., Ray, J. H., Lopinot, N. H., Ferraro, D., Israde-Alcántara, I., Bischoff, J. L., DeCarli, P. S., Hermes, R. E., Kloosterman, J. B., Revay, Z., Howard, G. A., Kimbel, D. R., Kletetschka, G., Nabelek, L., Lipo, C. P., Sakai, S., West, A. and Firestone, R. B. (2013) Evidence for deposition of 10 million tonnes of impact spherules across four continents, 12,800 yr ago. *Proceedings of the National Academy of Sciences* Vol. 110, iss. 23, E2088-E2097.